

Q3 Report 2021

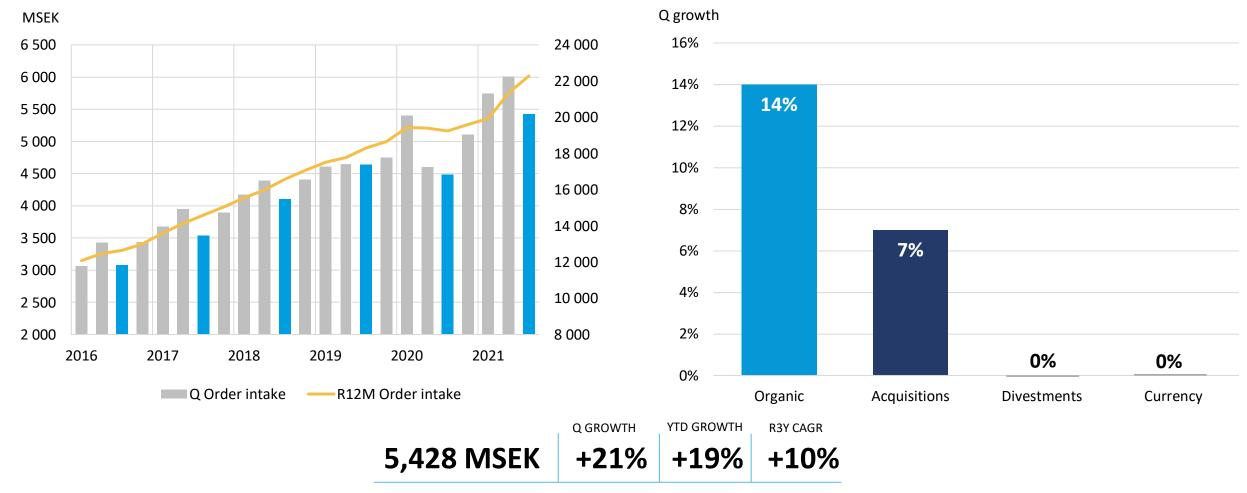
Bo Annvik, President and CEO Patrik Johnson, CFO

28 October 2021

Highlights third quarter 2021 Continued strong demand and positive development in almost all companies, segments and countries Organic order intake +14% and net sales +8% Increasing supply chain issues, the overall impact continued to be limited All time high EBITA margin! Improved working capital efficiency In total 13 acquisitions in 2021, with annual turnover > SEK 1 billion – strong pipeline!



Order intake





Net sales

MSEK Q growth 9% 22 000 6 000 8% 5 500 20 000 8% 5 000 7% 18 000 7% 4 500 6% 16 000 4 000 5% 14 000 3 500 4% 12 000 3 000 3% 10 000 2 500 2% 8 000 2 000 1% 2016 2017 2018 2019 2020 2021 0% 0% 0% Q Net sales -R12M Net sales Organic Acquisitions Divestments Currency Q GROWTH YTD GROWTH R3Y CAGR

+15%

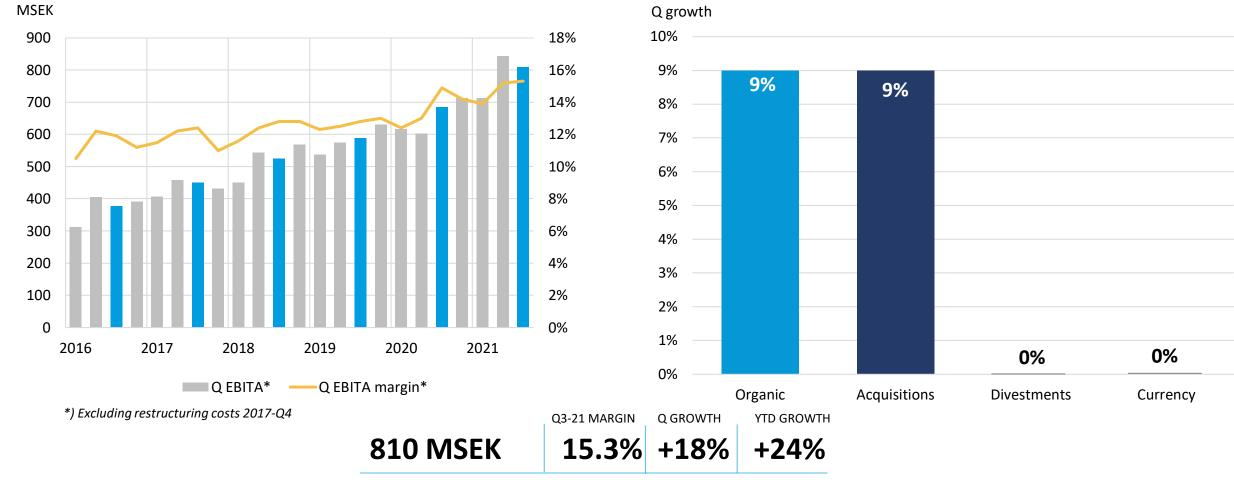
+13%

+9%

5,290 MSEK

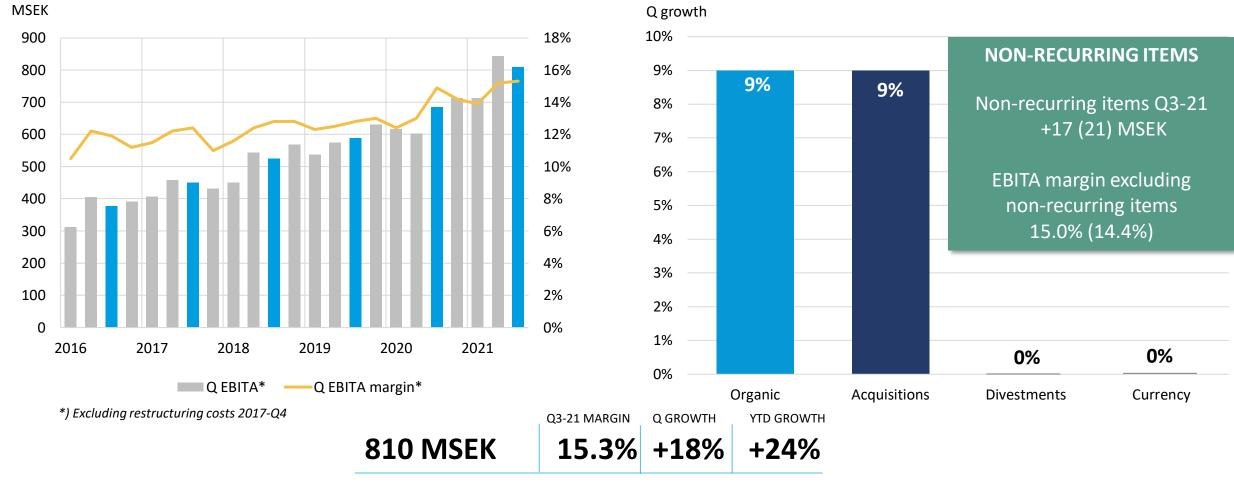


EBITA



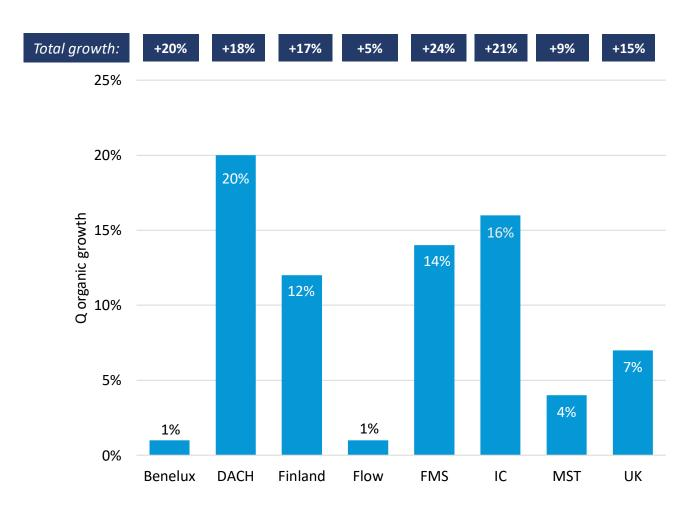


EBITA





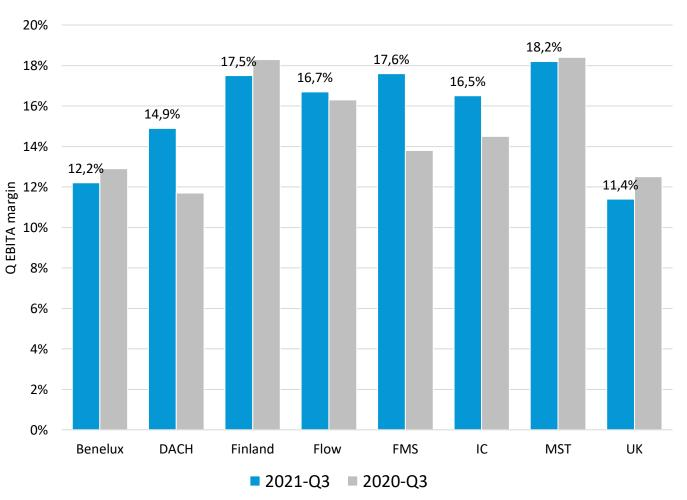
Organic sales growth Q3 by Business Area



- Demand improved broadly with positive sales development in almost all companies, segments and countries
- All Business Areas reported high sales levels and grew organically
- Strongest organic growth in Business Areas DACH and Industrial Components, supported by continued positive development within MedTech and Pharma customer segments
- Slightly weaker growth in Business Areas Benelux and Flow, mainly due to stronger references Q3-20



EBITA margin by Business Area



- All time high EBITA margin
- Improved gross margin despite price increases from suppliers
- Strongest improvements in Business Areas DACH and Fluids & Mechanical Solutions, mainly driven by positive organic sales development
- Improved EBITA margin in many companies in Business Areas UK and Benelux, however partly offset by weaker development in valves for power generation (Benelux), and unfavourable product mix (UK)
- Positive development among newly acquired companies



Acquisitions 2021

Acquisitions	Business Area		Annual Sales
+	Pistesarjat Oy	Finland	100 MSEK
	Tecno Plast Industrietechnik GmbH	Benelux	230 MSEK
Q1	Fire Proof B.V.	Benelux	70 MSEK
	Typhoon Group	Benelux	40 MSEK
	Efcon Water B.V.	Benelux	20 MSEK
	CKJ Steel A/S	Fluids & Mechanical Solutions	140 MSEK
Q2	Lamisa Teknik AB	Industrial Components	23 MSEK
	Buhl & Bønsøe A/S	Industrial Components	40 MSEK
Q3	Atlas Industrial Print AB	Fluids & Mechanical Solutions	50 MSEK
	Advance Welding Ltd	UK	50 MSEK
	Alflow Scandinavia A/S	Flow Technology	140 MSEK
Q4	SILROC CZ a.s.	DACH	35 MSEK
	Italprotec Industries S.r.l.	DACH	100 MSEK
	Total		1 038 MSEK



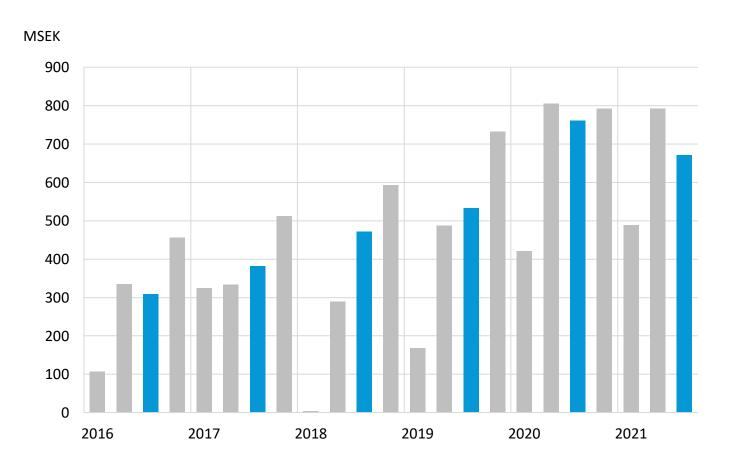


Key data summary

MSEK	2021-Q3	2020-Q3	Change	2021-YTD	2020-YTD	Change
Order Intake	5,428	4,486	21%	17,181	14,491	19%
Net Sales	5,290	4,599	15%	15,989	14,189	13%
Gross margin, %	35.1	33.6		34.7	33.8	
EBITA	810	685	18%	2,366	1,903	24%
EBITA-margin, %	15.3	14.9		14.8	13.4	
Net financial items	-20	-26	-23%	-78	-93	-16%
Tax	-146	-115	27%	-439	-333	32%
Earnings per share (before dilution), SEK	1.51	1.27	19%	4.32	3.36	29%
Return On Capital Employed, %	22	19		22	19	
Cash Flow from operating activities	671	761	-12%	1,952	1,988	-2%
Net debt / EBITDA, times	1.3	1.5		1.3	1.5	



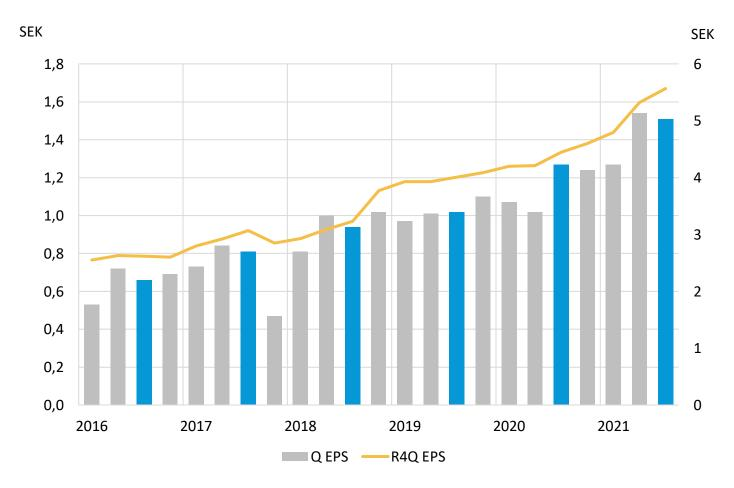
Cash Flow from operating activities



- Continued good cash flow level
- Operating cash flow during the quarter was 671 (761) MSEK
- The decline versus last year was mainly due to an increase in the working capital. Last year working capital decreased.
- The working capital efficiency improved further during the quarter



Earnings per share

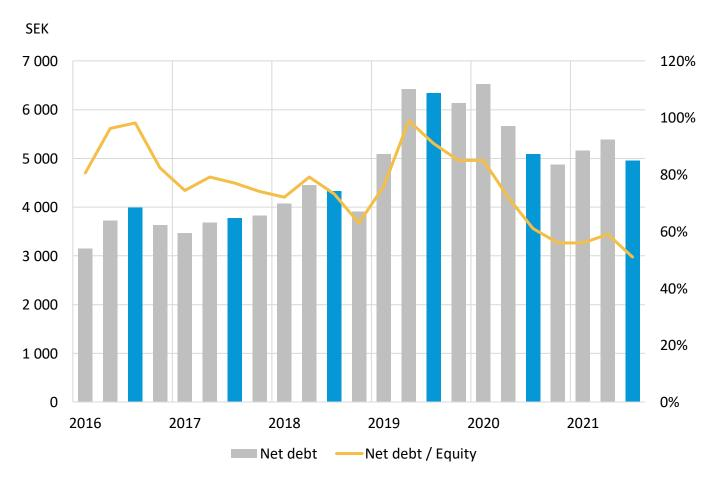


- EPS during the quarter grew19% to SEK 1.51 (1.27)
- Improvements mainly driven by higher EBITA
- 3- and 5-year rolling
 4Q earnings per share
 CAGR*, were 17% and 16%

^{*} Adjusted with the Meson restructuring in 2017-Q4



Net debt



- The interest-bearing net debt decreased to 4,958 (5,088) MSEK
- The decrease was mainly due to a strong operational cash flow
- Net debt/equity ratio was 51% (61%)













STRUCTURED AND PROFESSIONAL GOVERNANCE FRAMEWORK




Key takeaways

- Continued strong demand with positive development in most companies, segments and countries
- All time high EBITA margin and improved capital efficiency
- Strong order backlog and expected continued good demand
- Supply chain issues likely to continue, but likely to be manageable
- So far 13 acquisitions in 2021 with turnover > 1 billion SEK

 good pipeline ahead
- Well positioned for continued sustainable profitable growth, organically as well as through acquisitions







Financial calendar & contact details


2 FEBRUARY 2022 Year End Report 2021

29 APRIL 2022 Interim Report 1 January – 31 March 2022

19 July 2022 Interim Report 1 January – 30 June 2022

28 OCTOBER 2022 Interim Report 1 January – 30 September 2022

Contact: <u>ir@indutrade.com</u> +46 8 703 03 00





Trusted by entrepreneurs